



European Narrow-type and Adjustable Electric Strike lock

ES-150

Specifications

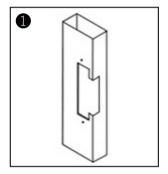
Lock Size	110Lx25Wx31.5H(mm)
Strike Struiture	Zinc die-casting
Holding Force	600kg
Voltage	DC12V
Current	700mA
Special Disign	Adjust Lock-tongue to NO style
Surface Temperature	Within +20°C
Suitable Temperature	-10°C~25°C(14°F-131°F)
Face plate Housing	Painted Steel
Surface by	Coating nickel and polishing
Function	Built-out MOV
Suitable For	Narrow Wooden Door, Narrow Metal Door
Opening Mode	90 Degree Swinging Door
Weight	0.3kg
Standard Packing	60pcs/box

Dimensions

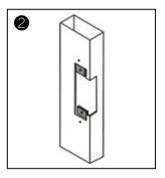
160Lx25Wx31.5H(mm)



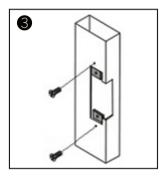
Installation



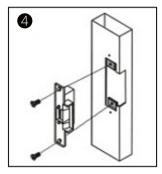
Cutting according to the size of the electric lock



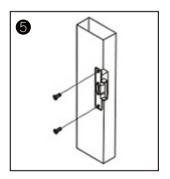
Insert extension plate



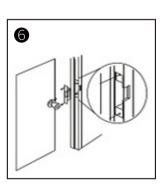
Fix extension plate



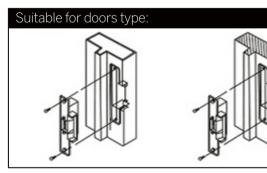
After installed, power on and test it



Fix strike lock



Finish



Metal door frame

Wooden door frame

